

World's Most Trusted Family of RF and Microwave Handheld Analyzers

Now in our tenth generation – field-proven since 1995



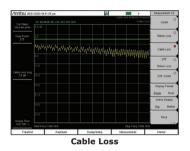
Site **Master**

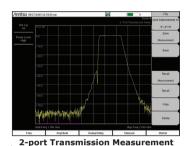
Handheld Cable and Antenna Analyzers

Since 1995, the Site Master™ family has been the leader in handheld cable and antenna analyzers for installers, contractors, and wireless service providers worldwide. With its unsurpassed measurement uncertainty and best-in-class sweep speed, Site Master products give you extremely accurate and fast measurements that you can trust, whenever and wherever.

The Site Master product family has several models to meet a variety of needs. They all can make traditional line sweep measurements such as Return Loss, VSWR, Cable Loss, and Distance-to-Fault (DTF). To increase productivity, the Site Master product family completes sweeps quickly, performs calibrations promptly with InstaCal™, provides fast trace naming, and comes with automatic report generating capabilities.

The 2-port transmission measurement option, with its excellent dynamic range, allows you to measure gain, insertion loss, or isolation of critical RF devices including tower-mounted amplifiers (TMA), repeaters, and passive RF components, such as filters and antennas. Models with spectrum analyzers can make RF channel measurements and hunt down interference. All Site Master models can be upgraded to CPRI RF. Get the most trusted name in cable and antenna analyzers – the worldwide standard – the Site Master.





LMR Master

Handheld Land Mobile Radio Analyzer

The LMR Master™ S412E is a single instrument that combines all of the tools for technicians and engineers required to install, maintain, and certify analog and digital Land Mobile Radio (LMR) networks in the shop or in the field.

The LMR Master S412E combines the functionality of a 100 dB dynamic range VNAbased cable and antenna analyzer, spectrum analyzer, interference analyzer, power meter, and signal analyzers and generators (P25 and P25 Phase 2, DMR/MotoTRBO, TETRA, NXDN, dPMR, PDT, NBFM, and LTE), as well as an internal GPS receiver for coverage analysis. All of this in a portable, handheld, battery-operated touchscreen package.

The LMR Master S412E features a built-in signal generator for analysis of analog and digital radio receivers, and support for indoor and outdoor coverage analysis with RSSI/BER/ ModFid/EVM measurements tagged by GPS location or indexed to an on-screen floorplan. GPS-tagged information can be exported in KML format for use in popular mapping tools, and in CSV text for custom post-processing. It also features a large internal flash memory to store thousands of measurements and quick save/recall of commonly used setups.

The LMR Master S412E is the only handheld LMR signal analyzer that offers an LTE analyzer to support FirstNet 700 MHz public safety broadband. It is also the only battery-operated handheld instrument capable of making TETRA base station receiver sensitivity measurements.



Over-the-Air Coverage Mapping



Interference hunting with the LMR Master S412E and Handheld InterferenceHunter™ MA2700A



Site Master S820F Microwave Cable and Antenna

FEATURES and OPTIONS (not available on all models)

- ► Cable & Antenna Analyzer
 - ▶ 2 MHz to 4 GHz, S331L
 - ▶ 2 MHz to 4/6 GHz, S331E/S361E
 - ▶ 150 kHz to 4/6 GHz, S331P
 - ▶ 1 MHz to 8, 14, 20, 30, or 40 GHz, S820E
- ► Cable & Antenna Analyzer w/ Spectrum Analyzer
 - ▶ 2 MHz to 4 GHz / 9 kHz to 4 GHz, S332E
 - ▶ 2 MHz to 6 GHz / 9 kHz to 6 GHz, S362E
- InstaCal™, FlexCal™, OSL, and TOSL Calibration
- 2-port Transmission Measurement
- 2-port Swept Cable Loss
- ▶ Internal Bias Tee
- Internal GPS Receiver
- ▶ Internal Power Meter
- High-Accuracy Power Meter with Power Sensor
- Interference Analyzer Coverage Mapping
- Channel Scanner
- CW Signal Generator
- CPRI RF
- AM/FM/PM Signal Analyzer
- 250 x 61 x 177 mm (9.8 x 2.4 x 7.0 in) (S331L)
- 273 x 91 x 199 mm (10.7 x 3.6 x 7.8 in)
- 52 x 148 x 36 mm (2 x 5.8 x 1.4 in) (S331P)



LMR Master S412E

FEATURES and OPTIONS

- ► Cable and Antenna Analyzer
- ▶ 500 kHz to 1.6 GHz (6 GHz extension optional)
- Spectrum Analyzer
 - ▶ 9 kHz to 1.6 GHz (6 GHz extension optional)
- 1-path, 2-port Vector Network Analyzer w/100 dB Transmission Dynamic Range and 42 dB Directivity
- ▶ Internal Bias Tee
- Internal GPS Receiver
- Internal Power Meter
- High-Accuracy Power Meter with Power Sensors
- ▶ Interference Analyzer Including Support for the New MA2700A
- ▶ Channel Scanner
- ► Coverage Mapping
- ▶ Distance-to-Fault
- ► Spectrum Analyzer w/-152 dBm DANL and +16 dBm TOI
- Signal Analyzers
 - ▶ P25 (Phase 1 FDMA and Phase 2 TDMA)
- - ▶ DMR/MotoTRBO

 - ► TFTRA ► NXDN
 - ▶ dPMR

 - ▶ PTC ▶ PDT
 - ▶ NBFM
 - ► FirstNet ITF
 - ▶ IEEE 802.16 Fixed WiMAX, Mobile WiMAX
- ▶ 273 x 91 x 199 mm (10.7 x 3.6 x 7.8 in)

Cell Master

Compact Handheld Base Station Analyzer


The Cell Master[™] handheld multi-function base station analyzers are the smallest, lightest, and most economical solution for 2/3/4G base station and digital broadcast testing during installation and commissioning, and for maintenance and troubleshooting.

The Cell Master product family combines the functionality and the capabilities of a cable and antenna analyzer, spectrum analyzer, interference analyzer, signal analyzers, backhaul analyzer, CPRI RF, and power meter into one instrument, making it the most full-featured, compact base station analyzer on the market.

This optimal combination of base station test capabilities eases the job of the user by eliminating the need for several independent test instruments, reducing the number of tools the user must carry and learn to operate. Whether it's sweeping cables, making power measurements, finding interference, troubleshooting 2/3/4G base station signal quality, or verifying backhaul performance, the Cell Master MT8212E and MT8213E are the ideal all-in-one instruments.



LTE Over-the-Air MIMO Measurement



TD-SCDMA Demodulation



Cell Master MT8212E

FEATURES and OPTIONS

- Cable and Antenna Analyzer
 - ▶ 2 MHz to 4 GHz (MT8212E)
 - ▶ 2 MHz to 6 GHz (MT8213E)
- ► Spectrum Analyzer
 - ▶ 9 kHz to 4 GHz (MT8212E)
 - ▶ 9 kHz to 6 GHz (MT8213E)
- 2-port Transmission Measurement
- Internal Bias Tee
- Internal GPS Receiver
- Internal Power Meter or High Accuracy with Power Sensor
- Interference Analyzer
- Channel Scanner
- Coverage Mapping
- CW Signal Generator
- Signal Analyzers (up to 20 MHz demodulation)
 - ▶ GSM/GPRS/EDGE and W-CDMA/HSPA+
 - ► TD-SCDMA/HSPA+
 - ▶ ITE, TD-ITE
 - ► CDMA2000 1X and CDMA2000 1xEV-DO
 - ► Fixed WiMAX, Mobile WiMAX
 - ▶ DVB-T/H (SFN, BER), ISDB-T (SFN, BER)
- CPRI RF
- Backhaul Analyzers E1, T1, T3/T1
- 273 x 199 x 91 mm (10.7 x 3.0 x 7.8 in)

BTS Master

High-Performance Handheld Base Station Analyzer

The BTS Master™ MT8220T is Anritsu's third generation, high-performance handheld base station analyzer that has been specifically developed to advance the support for 4G wireless networks as well as installed 2G, 3G, and WiMAX networks.

The BTS Master MT8220T base station analyzer is the essential, multi-function instrument for senior wireless technicians and RF engineers. It provides all required capability for field testing of cellular base transceiver stations ensuring key network performance indicators are consistently met.

Utilizing easy-to-use, touchscreen technology, the BTS Master MT8220T includes support for: multiple technology standards; comprehensive over-the-air (OTA) testing for remote radio heads (RRH) and MIMO installations; low-cost signal analysis, providing all necessary measurements for each technology in a single option for convenience and economy; 2-port cable and antenna analysis; sophisticated interference analysis and tracking; and, CPRI RF and BBU emulation. All of this functionality is backed by a standard 3-year warranty.



W-CDMA/HSPA+ Demodulation - EVM



LTE Over-the-Air On-screen Mapping



BTS Master MT8220T

FEATURES and OPTIONS

- Cable and Antenna Analyzer
 - ▶ 400 MHz to 6 GHz
- Spectrum Analyzer
 - ▶ 150 kHz to 7.1 GHz
- Internal Bias Tee
- Standard Internal GPS Receiver with Miniature Antenna
- Internal Power Meter or High Accuracy with Power Sensor
- ► Interference Analyzer
- Channel Scanner
- Gated Sweep
- Vector Signal Generator
- Zero-Span IF Output
- I/O Waveform Capture
- Signal Analyzers (up to 20 MHz demodulation)
 - ► GSM/GPRS/EDGE
 - ► W-CDMA/HSPA+
 - ► TD-SCDMA/HSPA+
 - ▶ LTE FDD/TDD
 - ► CDMA/1xEV-DO
 - ► Fixed WiMAX, and Mobile WiMAX
- CPRI RE
 - BBU Emulation Nokia/ALu
- 315 x 77 x 211 mm (12.4 x 3.0 x 8.3 in)

RF & Microwave Handheld Analyzers Solutions

					Ca	ble and An	tenna Ana	lyzers	Base S	Statio
		Мо	dels		Ju		Master™	-,	LMR Master™	Cell Ma
								High		
Options				Va	alue	Mid-Level I	Performance S332E	Perfomance	Mid-Level P	
(See Specifications for a complete list of measurements)	Opti	ion Num	bers	S331P	S331L	S361E	S362E	S820E	S412E	MT82 MT82
Cable & Antenna Analyzer										
Frequency Range				150 kHz to 4/6 GHz	2 MHz to 4 GHz	2 MHz to 4 / 6 GHz	2 MHz to 4 / 6 GHz	1 MHz to 40 GHz	500 kHz to 1.6 GHz	2 MF 4 / 6
1-port Measurements				Standard	Standard	Standard	Standard	Standard	Standard	Stan
2-port 1-path Measurements								Standard	Standard	
2-port Transmission Measurement		0021			Chandand	•	•	Standard		
2-port Swept Cable Loss Measurement (external USB sensor required) USB Sensor Transmission Measurement					Standard			Standard		
SkyBridge Tools™ Trace Manager Empowered MX002001B-TL101				-	•	•	•			
Spectrum Analyzer										
Frequency Range							9 kHz to 4 / 6 GHz		9 kHz to 1.6 GHz	9 kH 4 / 6
Preamplifier		0008					Standard		Standard	Stan
Interference Analyzer / Channel Scanner	0	025 / 002	27				•		•	
AM/FM/PM Measurements		509					•		•	
Gated Sweep Zero-Span IF Output / IQ Waveform Capture		0090 089 / 002	24				•			
EMF Measurements		0444	24				•			
Interference Analyzer/Channel Scanner										
Handheld InterferenceHunter™		MA2700A					•		•	
Mobile InterferenceHunter	N	4X280007	7A				•		•	
Coverage Mapping (Indoors and Outdoors) TRX NEON® Signal Mapping (3D In-Building)	 	0431 MA8100A	1				•	+	•	
Vector Network Analyzer		MOTOR	`			<u> </u>	•		•	
•									500 kHz to 1.6 GHz	
Frequency Range									see Frequency Opt.	
S-Parameters		001-						1	S ₁₁ , S ₂₁	
Vector Voltmeter Time Domain and Distance Domain		0015 0002							•	
Distance Domain only		0501							•	
Balanced/Differential S-Parameters, 1-port		0077								
Frequency Options										
6 GHz (for Spectrum Analyzer Mode)		0006							•	
6 GHz (for Cable and Antenna and VNA Analyzer Mode)	-	0016						+	•	
8 GHz		0708						•		
9 GHz		0709								
13 GHz		0713								
14 GHz		0714						•		
20 GHz 30 GHz	 	0720 0730						•		
32 GHz		0730						<u> </u>		
40 GHz		0740						•		
43 GHz		0743								
Signal Generators		0000		1						
Tracking Generator (TG) 3, 4, or 6 GHz Tracking Generator (TG) 9 GHz	 	0020 0809			-					
Tracking Generator (TG) 13 GHz		0813								
Tracking Generator (TG) 20 GHz		0820								
CW Generator		0028					•		Standard	•
Vector Signal Generator (VSG)		0023								
Power Meters Power Meter		0029			Standard	I			Standard	Stand
High-Accuracy Power Meter Support (requires USB power sensor)		0029			Standard	•	•	Standard	Stanuafü •	otano •
Wireless Signal Measurements	RF	Mod.	OTA				·		RF, MO	D, OTA
Demodulation Hardware		0009							Standard	Stan
GSM/GPRS/EDGE Measurements	0040	0041	0							•
W-CDMA/HSPA+ Measurements TD-SCDMA/HSPA+ Measurements	0044 0060	0065 0061	0035 0038					1		٠
LTE Measurements	0541	0542	0546							
TD-LTE Measurements	0551	0552	0556							
CDMA2000 1X Measurements	0042	0043	0033							
CDMA2000 1xEV-DO Measurements	0062	0063	0034							
Fixed WiMAX Measurements Mobile WiMAX Measurements	0046 0066	0047 0067	0037						•	٠
Digital TV Signal Measurements	Analyzer	SFN	BER			I.		1	. •	
DVB-T/H Measurements	0064	0078	0057					T		
ISDB-T Measurements	0030	0032	0079							
Land Mobile Radio Measurements	Analyze	r Co	verage							
NBFM Measurements	0504		0522						Standard	
P25 and P25 Phase 2 Measurements NXDN Measurements	0521 0522 0531 0532					+	+	•		
DMR2 Measurements	0591 0592							•		
PTC Measurements	0721		0722						•	
TETRA Measurements	0581		0582						•	
Backhaul Analyzer Measurements	T1	E1	T3/T1							
T1 , E1, T3/T1 (Mutually Exclusive)	0051	0052	0053							
General Options GPS Receiver		0031			2000-1723-R			2000-1723-R		
Bias Tee (built-in)		0010			2000-1/23=K	•	•	2000-1/23-K	•	
Secure Data Operation		0007				<u> </u>				
Ethernet Connectivity		0411				•	•	Standard		
K Test Port Connectors	<u> </u>	0011	20					Standard ≥ 20 GHz		
Standard / Premium Calibration	0	098 / 009	צד	•	•	•	•	•	•	

A	lumana	Cma	sharras Amel			Vector N	etwork Analyz		DI	M Analysis	
Analyzers			ctrum Anal				PIM Analyzers				
ter™	BTS Master™	Spectrum Master™				V	P	PIM Master™			
	High Performance	Mid-Level High			Mid-Level P	Performance	High Perf	formance	ŀ	ligh Perfomance	
2E 3E	Performance MT8220T	MS2711E	Performance MS2712E	Performance MS2720T	MS2024B	MS2034B	MS2026C MS2027C	MS2036C MS2037C		MW82119B	
SE.			MS2713E		MS2025B	MS2035B	MS2028C	MS2038C			
)	400 MHz to				500 kHz to	500 kHz to			1	2 MHz to 3 GHz	
Z	6 GHz				4 / 6 GHz	4 / 6 GHz					
d	Standard				Standard	Standard				Option 331	
	Standard	T- O-1: 0020	I- O-ti 0020	In TO Ontine	Standard	Standard					
		In Option 0020	In Option 0020	In TG Option					+		
										•	
								,		,	
	150 kHz to	9 kHz to	9 kHz to	9 kHz to 43 GHz		9 kHz to		9 kHz to			
Z	7.1 GHz	3 GHz	4 / 6 GHz			4 / 6 GHz		9 / 15 / 20 GHz			
	Standard	•	Standard	Standard		Standard		Standard			
	•	•	•	•		•		•			
	•		•	•		•					
	•		•	•							
	•	•	•	•		•		•			
	*								 		
	•	•	•	•		•		•	 		
	•	•	•	•		•		•	1		
	•		•	•		•		•			
	•	•	•	•		•		•			
					500 kHz to 4 / 6 GHz	500 kHz to 4 / 6 GHz	5 kHz to 6 / 15 / 20 GHz	5 kHz to 6 / 15 / 20 GHz			
					• S ₁₁ ,	, S ₂₁	S ₁₁ , S ₂₁ ,	S ₁₂ , S ₂₂			
							•	•			
					•	•	•	•			
							•	•			
									LTE Bands	Name	Option
									12, 13, 14, 17	LTE 700	0700
									28	APT 700	0702
									20	LTE 800	0800
									5	Cellular 850	0850
				•					8	E-GSM 900 DCS 1800	0900 0180
				•					3		0100
				•					2,4	AWS/PCS 1900/2100	0194
				·					1	UMTS 2100	0210
				•					7	LTE 2600	0260
				•							
		•	•								
				•							
				•							
	In VSG Option	In TG Option	In TG Option	In TG Option							
	•										
	Standard										
	•	•	•	•	•	•	•	•		•	
	ALL		RF, MOD, OTA	ALL							
	Standard		•	•							
	•		•	•							
	•		•	•							
	•		•	•							
	•		•	•					+		
			•						+		
	•		•	•					+		
			•						+		
	•		•	•							
			•								
			+						+		
	Standard	•		•	•		•	•		•	
	•		•		•	•	•	•	1	-	
				•			•	•			
				Standard	•	•	61 1 1	Chandand	_	Standard	
	Standard		•	Stallualu	•	•	Standard	Standard		Stanuaru	
	Standard		•	Standard ≥ 32 GHz	•	•	Standard Optional ≥ 15 GHz	Optional ≥ 15 GHz		Standard	

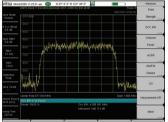
Spectrum Master (1)

Handheld Spectrum Analyzers

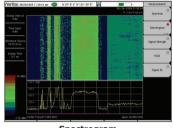
Anritsu's Spectrum Master™ handheld spectrum analyzers provide excellent flexibility in field environments for locating, identifying, recording, and solving communication systems problems without sacrificing measurement accuracy. There are five models to choose from, including our ultraportable Spectrum Master MS2760A, to meet a variety of needs. Some models include Burst Detect to see bursty signals that are 200 µs or wider.

Our handheld units have dedicated routines for simple, one-button measurements including field strength, channel power, occupied bandwidth, Adjacent Channel Power Ratio (ACPR), Carrier-to-Interference ratio (C/I), and AM/FM/SSB demodulator. Interference analyzers feature spectrogram, RSSI, signal strength, and interference mapping for efficient interference monitoring, detection, and location.

Compact models include 3, 4, and 6 GHz models while high-performance models go to 43 GHz (or even our 110 GHz in our ultraportable MS2760A) — offering benchtop quality measurements in dynamic range, sensitivity, and phase noise. With advanced marker and limit line capabilities, the Spectrum Master spectrum analyzers' flexibility and power is available to meet all types of field measurement needs. Whether it is for spectrum monitoring, interference analysis, RF and microwave measurements, broadcast proofing, Wi-Fi and wireless network measurements, or CPRI RF measurements (for MS2712/13E), the Spectrum Master is the ideal instrument for making fast and reliable measurements — anytime or anywhere.



Occupied Bandwidth



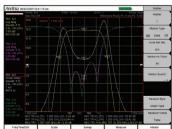
Spectrogram

VNA Master Handheld Vector Network Analyzers

The VNA Master™ MS202xC/3xC models are advanced, full-reversing, 2-path, 2-port vector network analyzers for demanding wireless backhaul, aerospace, defense, and general purpose applications. With frequency coverage from 5 kHz to 20 GHz, the VNA Master models are cable and antenna analyzers that specialize in S-parameter measurements of isolators, circulators, filters, and phase-matched cables. The MS203xC models add a powerful spectrum analyzer up to 20 GHz with industry-leading low noise floor for accurate small signal measurements. The MS202xB/3xB models are compact, affordable, 1-path, 2-port VNAs. MS203xB models add integrated spectrum analysis up to 6 GHz.

The MS202xC/3xC models are true 2-port VNAs that can measure and display all four S-parameters simultaneously at 350 µsec/point sweep speeds. Ideally suited for the field, the VNA Master series is also an attractive, low-cost solution for passive measurements in manufacturing and R&D lab environments.

The VNA Master models are viable alternatives to obsolete vector voltmeters, scalar tracking generators, and laboratory-grade vector network analyzers. With battery-powered operation, field personnel can do on-site analysis and maintenance tasks that used to require returning the component to a depot or lab. This freedom enables swift and precise measurements to phase match cables, troubleshoot critical system faults, and perform routine installation and maintenance tasks — anytime, anywhere.



Overlay 4 S-parameters of Filters



Phase match cables using Vector Voltmeter



Spectrum Master MS2720T



Spectrum Master
Ultraportable MS2760A

FEATURES and OPTIONS (not available on all models)

- ► Spectrum Analyzer
 - ▶ 9 kHz to 3/4/6/9/13/20/32/43 GHz
 - ▶ 9 kHz to 32/44/50/70/110 GHz (MS2760A)
- ► Burst Detect Full Band Preamplifier
- Internal GPS Receiver
- ▶ Internal Power Meter or High Accuracy with Power Sensor
- ► Interference Analyzer
- ► Channel Scanner
- Coverage Mapping
- ► Tracking Generator
- ▶ Zero Span IF Output
- ▶ I/Q Waveform Capture
- ➤ Signal Analyzers (up to 20 MHz demodulation)
 - ► GSM/GPRS/EDGE and W-CDMA/HSPA+
 - ► TD-SCDMA/HSPA+
 - ▶ LTE, TD-LTE
 - ► CDMA2000 1X and CDMA2000 1xEV-DO
 - Fixed WiMAX, Mobile WiMAX
 - ▶ DVB-T/H (SFN, BER), ISDB-T (SFN, BER)
 - ► AM/FM/PM
- ► CPRI RF for MS2712E and MS2713E
- ▶ 273 x 91 x 199 mm (10.7 x 3.6 x 7.8 in) (MS271xE)
- ➤ 315 x 211 x 77 mm (12.4 in x 8.3 in x 3.0 in)
- ▶ 155 x 84 x 27 mm (6.1 x 3.3 x 1.1 in) (MS2760A)

(Not all options are available in all models)



VNA Master MS2038C - Quad-Trace View

FEATURES and OPTIONS

- Vector Network Analyzer
 - ▶ 500 kHz to 4/6 GHz (MS202xB)
 - ▶ 5 kHz to 6/15/20 GHz (MS202xC)
- ► Vector Network Analyzer + Spectrum Analyzer
 - ► 500 kHz to 4/6 GHz (MS203xB VNA) 9 kHz to 4/6 GHz (MS203xB - SPA)
 - ► 5 kHz to 6/15/20 GHz (MS203xC VNA) 9 kHz to 9/15/20 GHz (MS203xC - SPA)
- ▶ Distance Domain for Distance to Fault (Standard)
- ► Time Domain (MS202xC/3xC only)
- ► Secure Data (MS202xC/3xC only)
- ▶ Balanced/Differential S-Parameters (MS202xC/3xC only)
- ► Vector Voltmeter
- ▶ Internal Bias Tee
- ► Internal GPS Receiver
- ► Internal Power Meter
- ► High-Accuracy Power Meter with USB Power Sensor
- ► Coverage Mapping
- Interference Analyze
- ► Channel Scanner
- ► AM/FM/PM Modulation Analyzer
- ► 273 x 91 x 199 mm (10.7 x 3.6 x 7.8 in) (MS202xB/3xB)
- ▶ 315 x 79 x 211 mm (12.4 x 3.1 x 8.3 in) (MS202xC)
- ▶ 315 x 97 x 211 mm (12.4 x 3.8 x 8.3 in) (MS203xC)

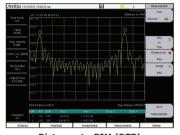
PIM Master

40 Watts Battery-Operated Passive Intermodulation Analyzer

Anritsu Company introduced the first battery-operated, high-power passive intermodulation (PIM) testing solution for the major wireless standards in use around the world. PIM is a form of interference generated by passive components that are normally thought of as linear, such as connectors, cable assemblies, filters, and antennas. However, when subjected to high RF power levels found in cellular systems, these devices can generate spurious signals that increase the receiver noise floor and reduce site performance.

The PIM Master™ MW82119B accurately measures PIM performance by injecting two CW test tones into the antenna feed network and recording the magnitude of the 3rd, 5th, or 7th order intermodulation products falling in the receive band of the system. The PIM Master MW82119B is able to perform the following measurements, enabling test technicians to quickly find and eliminate PIM problems found at the cell site:

- PIM vs. Time, Swept PIM
- Distance-to-PIM(tm) (DTP)
- Noise Floor
- Trace Overlay



Distance-to-PIM (DTP)
PIM Level (dBm) vs. Distance (meter



PIM vs. Time PIM Level (dBm) vs. Time (second)

/mdsu

PIM Master™ MW82119B

FEATURES and OPTIONS

► Features

- ▶ 3.0 Hour Battery Operation
 - ▶ 25 dBm to 46 dBm Power Output
 - ▶ 3rd, 5th, 7th IMD Detection if In-Band
 - ▶ Wireless Remote Access

► Measurements

- ▶ PIM vs. TIME
- ► Noise Floor
- ▶ Distance-to-PIM™
- ► Swept PIM
- Frequency Options
- ▶ LTE 700 (Upper and Lower band)
- ▶ LTE 800
- ► Cellular 850
- ► E-GSM 900
- DCS 1800
- ▶ PCS/AWS 1900/2100 (for dual band systems)
- ▶ UMTS 2100
- ▶ LTE 2600

► Options

- ▶ Site Master Cable and Antenna Analyzer
- ▶ GPS
- ► High-Accuracy Power Meter
- ▶ PIM Master Certified PIM Measurement Training Course
- $\blacktriangleright\,$ 350 mm x 314 mm x 152 mm (13.8 in x 12.4 in x 6.0 in)

Training and Service

Knowledge is Power – Anritsu Gives YOU the Power

Anritsu training is the fast track to doing the job right. World-class experts lead in-person courses in which half the class time is hands-on with the instrument. See what the instrument can do, then do it yourself. Pass our rigorous assessments and earn a Site Master, PIM Master or Interference Analysis Certification and photo ID, proving you have the training to perform the most sought-after RF tests from major network carriers. Attend public training sessions in your area or ask about private, on-site training. Contact us at us-training@anritsu.com.

Register TODAY! – Instructor-Led Training or eLearning at www.anritsu.com/training

Anritsu is your partner in professional development. Our eLearning courses can prep you for in-person certification, or deepen your existing knowledge on RF topics. Your private Anritsu My Learning portal stores your eLearning certificates and course progress.

Impeccable customer support is an integral part of Anritsu products. Our global network of customer-service centers are registered to ISO 9001:2000 quality system compliance and have achieved ISO 17025 accreditation. Staffed by Anritsu's factory-trained professionals, our centers provide the most accurate, reliable, highest-quality repair and calibration services. Get the care and quality you demand in the fast turnaround times you need. We are determined to exceed your expectations and solidify your confidence in Anritsu.





INSTRUCTOR-LED CLASSROOM TRAINING

- ► Instructor Led:
 - ▶ Site Master Line Sweep Certification
 - ▶ PIM Master™ Certification
 - ► Active DAS Certification
 - ► Passive DAS Certification
 - $\blacktriangleright\,$ NEW! Fiber Optic, OTDR & CPRI Certification
 - ► RF & Microwave Interference Analysis Certification
 - ▶ LMR Master User Training Course
- ▶ eLearning:
 - ▶ RF Fundamentals
 - ▶ Line Sweeping
 - ▶ Passive Intermodulation Measurement (PIM)
 - ▶ Distributed Antenna Systems (DAS)
 - ► Spectrum Analysis
 - ▶ LTE Measurement
 - ► Introduction to W-CDMA



• United States Anritsu Company

1155 East Collins Boulevard, Suite 100, Richardson, TX, 75081 U.S.A. Toll Free: 1-800-267-4878 Phone: +1-972-644-1777 Fax: +1-972-671-1877

• Canada

Anritsu Electronics Ltd.

700 Silver Seven Road, Suite 120, Kanata, Ontario K2V 1C3, Canada Phone: +1-613-591-2003 Fax: +1-613-591-1006

• Brazil

Anritsu Electrônica Ltda.

Praça Amadeu Amaral, 27 - 1 Andar 01327-010 - Bela Vista - Sao Paulo - SP - Brazil Phone: +55-11-3283-2511 Fax: +55-11-3288-6940

Mexico

Anritsu Company, S.A. de C.V.

Av. Ejército Nacional No. 579 Piso 9, Col. Granada 11520 México, D.F., México Phone: +52-55-101-2370 Fax: +52-55-5254-3147

• United Kingdom Anritsu EMEA Ltd.

200 Capability Green, Luton, Bedfordshire LU1 3LU, U.K. Phone: +44-1582-433280 Fax: +44-1582-731303

• France

Anritsu S.A.

12 avenue du Québec, Batiment Iris 1-Silic 612, 91140 Villebon-sur-Yvette, France Phone: +33-1-60-92-15-50 Fax: +33-1-64-46-10-65

• Germany Anritsu GmbH

Nemetschek Haus, Konrad-Zuse-Platz 1 81829 München, Germany Phone: +49-89-442308-0 Fax: +49-89-442308-55

• Italy

Anritsu S.r.l.

Via Elio Vittorini 129, 00144 Roma Italy Phone: +39-06-509-9711 Fax: +39-06-502-2425

• Sweden

Anritsu AB

Kistagången 20B, 164 40 KISTA, Sweden Phone: +46-8-534-707-00 Fax: +46-8-534-707-30

• Finland Anritsu AB

Teknobulevardi 3-5, FI-01530 VANTAA, Finland

Phone: +358-20-741-8100 Fax: +358-20-741-8111

• Denmark

Anritsu A/S

Kay Fiskers Plads 9, 2300 Copenhagen S, Denmark Phone: +45-7211-2200

Fax: +45-7211-2210

• Russia

Anritsu EMEA Ltd. Representation Office in Russia

Tverskaya str. 16/2, bld. 1, 7th floor.

Moscow, 125009, Russia Phone: +7-495-363-1694 Fax: +7-495-935-8962

• Spain

Anritsu EMEA Ltd.

Representation Office in Spain

Edificio Cuzco IV, Po. de la Castellana, 141, Pta. 5 28046, Madrid, Spain Phone: +34-915-726-761 Fax: +34-915-726-621

• United Arab Emirates Anritsu EMEA Ltd.

Dubai Liaison Office

P O Box 500413 - Dubai Internet City Al Thuraya Building, Tower 1, Suite 701, 7th floor Dubai, United Arab Emirates

Phone: +971-4-3670352 Fax: +971-4-3688460

• India

Anritsu India Pvt Ltd.

2nd & 3rd Floor, #837/1, Binnamangla 1st Stage, Indiranagar, 100ft Road, Bangalore - 560038, India Phone: +91-80-4058-1300 Fax: +91-80-4058-1301

Singapore

Anritsu Pte. Ltd.

11 Chang Charn Road, #04-01, Shriro House Singapore 159640 Phone: +65-6282-2400 Fax: +65-6282-2533

• P. R. China (Shanghai) Anritsu (China) Co., Ltd.

27th Floor, Tower A, New Caohejing International Business Center No. 391 Gui Ping Road Shanghai, Xu Hui Di District, Shanghai, 200233, P.P. China

Shanghai 200233, P.R. China Phone: +86-21-6237-0898 Fax: +86-21-6237-0899

• P. R. China (Hong Kong)

Anritsu Company Ltd.

Unit 1006-7, 10/F., Greenfield Tower, Concordia Plaza, No. 1 Science Museum Road, Tsim Sha Tsui East, Kowloon, Hong Kong, P. R. China Phone: +852-2301-4980 Fax: +852-2301-3545

Fax: +852-2301-3545 • Japan

Anritsu Corporation 8-5, Tamura-cho, Atsugi-shi, Kanagawa, 243-0016 Japan Phone: +81-46-296-6509

Fax: +81-46-225-8352

• Korea

Anritsu Corporation, Ltd.

5FL, 235 Pangyoyeok-ro, Bundang-gu, Seongnam-si, Gyeonggi-do, 13494 Korea Phone: +82-31-696-7750 Fax: +82-31-696-7751

• Australia

Anritsu Pty Ltd.

Unit 20, 21-35 Ricketts Road, Mount Waverley, Victoria 3149, Australia Phone: +61-3-9558-8177 Fax: +61-3-9558-8255

Taiwan

Anritsu Company Inc.

7F, No. 316, Sec. 1, Neihu Rd., Taipei 114, Taiwan Phone: +886-2-8751-1816 Fax: +886-2-8751-1817





